Household head age ≤ 30 Household head age ≤ 30 -50 Household head is male (0.004) Household head is male (0.007) Household head is married (0.007) Household size: 1-2 people (0.007) Household size: 3-4 people (0.007) Household has 1 dependent child (0.004) Household has 2 dependent child Household has 3 or more dependent children (0.004) Household has 3 or more dependent children (0.005) Household has 4 dependent over age 65 (0.007) Household has dependent of HH head: elementary (0.004) Highest education of HH head: high school Highest education of HH head: tertiary (0.005) Highest education of HH head: tertiary (0.005) Highest education of anyone in HH: elementary (0.006) Highest education of anyone in HH: high school Highest education of anyone in HH: high school Highest education of anyone in HH: tertiary (0.006) Highest education of anyone in HH: tertiary (0.006) Highest education of anyone in HH: high school Highest education of anyone in HH: tertiary (0.006) Household has 2 children in tertiary educ. (0.007) Household has 3 children in tertiary educ. (0.007) Household head works in industry sector (0.003) Household head works in industry sector (0.003) Household head is self-employed w/ unpaid employees Household head is self-employed w/ unpaid employees (0.005) Household head is an employee Household head is an employee		(1)
Household head age 30-50 0.032***	W 1 111 1 222	Log per-capita consumption
Household head age 30-50	Household head age ≤ 30	
Household head is male	Household head age 30-50	
Household head is male	110 distribution de de 30-30	
Household head is married	Household head is male	
Household size: 1-2 people		
Household size: 1-2 people Household size: 3-4 people Household size: 3-4 people Household has 1 dependent child Household has 2 dependent children Household has 3 or more dependent children Household has 3 or more dependent children Household has 3 or more dependent children Household has 4 dependent over age 65 Household has 4 dependent over age 65 Highest education of HH head: elementary Highest education of HH head: high school Highest education of HH head: high school Highest education of HH head: tertiary Highest education of HH head: tertiary Highest education of anyone in HH: elementary Highest education of anyone in HH: punior high Highest education of anyone in HH: high school Highest education of anyone in HH: high school Highest education of anyone in HH: high school Highest education of anyone in HH: tertiary Household has 1 child in tertiary educ. Household has 2 children in tertiary educ. Household has 3 children in tertiary educ. Household head works in agricultural sector Household head works in industry sector Household head is self-employed Household head is self-employed w/ unpaid employees Household head is self-employed w/ paid employees Household head is an employee Household head an unpaid family worker	Household head is married	
Household size: 3-4 people	Household size: 1.2 neonle	
Household size: 3-4 people	Trousehold size. 1-2 people	
Household has 1 dependent child (0.004) Household has 2 dependent children (0.005) Household has 3 or more dependent children (0.007) Household has dependent over age 65 Household has dependent over age 65 Highest education of HH head: elementary (0.004) Highest education of HH head: junior high (0.005) Highest education of HH head: high school (0.006) Highest education of HH head: tertiary (0.006) Highest education of anyone in HH: elementary (0.006) Highest education of anyone in HH: junior high (0.006) Highest education of anyone in HH: high school (0.006) Highest education of anyone in HH: tertiary (0.006) Highest education of anyone in HH: tertiary (0.007) Highest education of anyone in HH: tertiary (0.007) Highest education of anyone in HH: tertiary (0.007) Household has 1 child in tertiary educ. (0.007) Household has 2 children in tertiary educ. (0.020) Household has 3 children in tertiary educ. (0.020) Household head works in agricultural sector (0.004) Household head works in industry sector (0.004) Household head is self-employed Household head is self-employed w/ unpaid employees (0.005) Household head is self-employed w/ paid employees (0.005) Household head is an employee (0.005) Household head an unpaid family worker	Household size: 3-4 people	
Household has 2 dependent children		
Household has 2 dependent children	Household has 1 dependent child	
(0.005) Household has 3 or more dependent children Household has dependent over age 65 Household has dependent over age 65 Highest education of HH head: elementary Highest education of HH head: high school Highest education of HH head: tertiary Highest education of anyone in HH: elementary Highest education of anyone in HH: punior high Highest education of anyone in HH: high school Highest education of anyone in HH: high school Highest education of anyone in HH: tertiary Household has 1 child in tertiary educ. Household has 2 children in tertiary educ. Household has 3 children in tertiary educ. Household head works in agricultural sector Household head works in industry sector Household head is self-employed Household head is self-employed w/ unpaid employees Household head is self-employed w/ paid employees Household head is an employee Household head an unpaid family worker (0.005) Household head an unpaid family worker	Harrachald has 2 damandant shildara	
Household has 3 or more dependent children	Household has 2 dependent children	
(0.007) Household has dependent over age 65 (0.004) Highest education of HH head: elementary (0.004) Highest education of HH head: junior high (0.005) Highest education of HH head: high school (0.006) Highest education of HH head: tertiary (0.005) Highest education of HH head: tertiary (0.006) Highest education of anyone in HH: elementary (0.006) Highest education of anyone in HH: junior high (0.006) Highest education of anyone in HH: high school (0.006) Highest education of anyone in HH: tertiary (0.007) Highest education of anyone in HH: tertiary (0.007) Household has 1 child in tertiary educ. (0.007) Household has 2 children in tertiary educ. (0.007) Household has 3 children in tertiary educ. (0.115*** (0.043) Household head works in agricultural sector (0.004) Household head works in industry sector (0.004) Household head is self-employed (0.005) Household head is self-employed w/ unpaid employees (0.005) Household head is an employee (0.005) Household head is an employee (0.005) Household head an unpaid family worker (0.005) Household head an unpaid family worker	Household has 3 or more dependent children	
(0.004) Highest education of HH head: elementary Highest education of HH head: junior high (0.005) Highest education of HH head: high school Highest education of HH head: tertiary (0.006) Highest education of anyone in HH: elementary Highest education of anyone in HH: junior high (0.006) Highest education of anyone in HH: high school Highest education of anyone in HH: high school Highest education of anyone in HH: high school Highest education of anyone in HH: tertiary (0.006) Household has 1 child in tertiary educ. Household has 2 children in tertiary educ. (0.007) Household has 3 children in tertiary educ. (0.007) Household head works in agricultural sector Household head works in industry sector (0.004) Household head is self-employed Household head is self-employed w/ unpaid employees Household head is self-employed w/ paid employees Household head is an employee (0.005) Household head an unpaid family worker (0.005) Household head an unpaid family worker (0.006)		(0.007)
Highest education of HH head: elementary (0.004) Highest education of HH head: junior high (0.005) Highest education of HH head: high school Highest education of HH head: tertiary (0.006) Highest education of HH head: tertiary (0.010) Highest education of anyone in HH: elementary (0.006) Highest education of anyone in HH: junior high (0.006) Highest education of anyone in HH: high school (0.006) Highest education of anyone in HH: tertiary (0.007) Highest education of anyone in HH: tertiary (0.009) Household has 1 child in tertiary educ. (0.007) Household has 2 children in tertiary educ. (0.007) Household has 3 children in tertiary educ. (0.020) Household head works in agricultural sector (0.0043) Household head works in industry sector (0.004) Household head is self-employed Household head is self-employed w/ unpaid employees (0.005) Household head is self-employed w/ paid employees (0.005) Household head is an employee (0.005) Household head an unpaid family worker (0.0005) Household head an unpaid family worker (0.0014)	Household has dependent over age 65	
(0.004) Highest education of HH head: junior high (0.005) Highest education of HH head: high school (0.006) Highest education of HH head: tertiary (0.010) Highest education of anyone in HH: elementary (0.006) Highest education of anyone in HH: junior high (0.006) Highest education of anyone in HH: high school (0.006) Highest education of anyone in HH: high school (0.007) Highest education of anyone in HH: tertiary (0.009) Household has 1 child in tertiary educ. (0.007) Household has 2 children in tertiary educ. (0.007) Household has 3 children in tertiary educ. (0.020) Household head works in agricultural sector (0.004) Household head works in industry sector (0.004) Household head is self-employed (0.005) Household head is self-employed w/ unpaid employees (0.008) Household head is an employee (0.007) Household head is an employee (0.007) Household head an unpaid family worker (0.005) Household head an unpaid family worker	TELL ALL CHILL III	
Highest education of HH head: junior high (0.005) Highest education of HH head: high school (0.006) Highest education of HH head: tertiary (0.010) Highest education of anyone in HH: elementary (0.006) Highest education of anyone in HH: junior high (0.006) Highest education of anyone in HH: high school (0.006) Highest education of anyone in HH: high school (0.007) Highest education of anyone in HH: tertiary (0.009) Household has 1 child in tertiary educ. (0.007) Household has 2 children in tertiary educ. (0.007) Household has 3 children in tertiary educ. (0.0020) Household head works in agricultural sector (0.004) Household head works in industry sector (0.004) Household head is self-employed (0.005) Household head is self-employed w/ unpaid employees (0.008) Household head is an employee (0.008) Household head an unpaid family worker (0.001)	Highest education of HH head: elementary	
(0.005)	Highest education of HH head: junior high	
(0.006) Highest education of HH head: tertiary (0.010) Highest education of anyone in HH: elementary (0.006) Highest education of anyone in HH: junior high (0.006) Highest education of anyone in HH: high school Highest education of anyone in HH: high school Highest education of anyone in HH: tertiary (0.007) Highest education of anyone in HH: tertiary (0.009) Household has 1 child in tertiary educ. (0.007) Household has 2 children in tertiary educ. (0.007) Household has 3 children in tertiary educ. (0.020) Household head works in agricultural sector (0.043) Household head works in industry sector (0.004) Household head is self-employed (0.004) Household head is self-employed w/ unpaid employees (0.005) Household head is an employee (0.008) Household head is an employee (0.005) Household head an unpaid family worker (0.006 (0.001)	g Jg	
Highest education of HH head: tertiary (0.010) Highest education of anyone in HH: elementary (0.028*** (0.006) Highest education of anyone in HH: junior high (0.006) Highest education of anyone in HH: high school (0.007) Highest education of anyone in HH: tertiary (0.007) Highest education of anyone in HH: tertiary (0.009) Household has 1 child in tertiary educ. (0.007) Household has 2 children in tertiary educ. (0.124*** (0.007) Household has 3 children in tertiary educ. (0.177*** (0.020) Household head works in agricultural sector (0.043) Household head works in industry sector (0.004) Household head is self-employed (0.004) Household head is self-employed w/ unpaid employees (0.005) Household head is an employee (0.008) Household head is an employee (0.005) Household head an unpaid family worker (0.006)	Highest education of HH head: high school	
(0.010) Highest education of anyone in HH: elementary (0.006) Highest education of anyone in HH: junior high (0.006) Highest education of anyone in HH: high school Highest education of anyone in HH: high school (0.007) Highest education of anyone in HH: tertiary (0.009) Household has 1 child in tertiary educ. (0.007) Household has 2 children in tertiary educ. (0.020) Household has 3 children in tertiary educ. (0.020) Household head works in agricultural sector (0.043) Household head works in industry sector (0.004) Household head is self-employed (0.004) Household head is self-employed w/ unpaid employees (0.005) Household head is self-employed w/ paid employees (0.008) Household head is an employee (0.005) Household head an unpaid family worker (0.006)	****	
Highest education of anyone in HH: elementary (0.006) Highest education of anyone in HH: junior high (0.006) Highest education of anyone in HH: high school (0.007) Highest education of anyone in HH: tertiary (0.009) Household has 1 child in tertiary educ. (0.007) Household has 2 children in tertiary educ. (0.020) Household has 3 children in tertiary educ. (0.020) Household head works in agricultural sector (0.004) Household head works in industry sector (0.004) Household head is self-employed Household head is self-employed w/ unpaid employees (0.005) Household head is an employee (0.008) Household head an unpaid family worker (0.006)	Highest education of HH head: tertiary	
(0.006) Highest education of anyone in HH: junior high (0.006) Highest education of anyone in HH: high school (0.007) Highest education of anyone in HH: tertiary (0.009) Household has 1 child in tertiary educ. (0.007) Household has 2 children in tertiary educ. (0.007) Household has 3 children in tertiary educ. (0.020) Household has 3 children in tertiary educ. (0.043) Household head works in agricultural sector (0.004) Household head works in industry sector (0.004) Household head is self-employed (0.005) Household head is self-employed w/ unpaid employees (0.005) Household head is an employee (0.008) Household head is an employee (0.005) Household head an unpaid family worker (0.006)	Highest education of anyone in HH: elementary	
(0.006) Highest education of anyone in HH: high school (0.007) Highest education of anyone in HH: tertiary (0.009) Household has 1 child in tertiary educ. (0.007) Household has 2 children in tertiary educ. (0.020) Household has 3 children in tertiary educ. (0.020) Household has 3 children in tertiary educ. (0.043) Household head works in agricultural sector (0.004) Household head works in industry sector (0.004) Household head is self-employed (0.005) Household head is self-employed w/ unpaid employees (0.005) Household head is self-employed w/ paid employees (0.008) Household head is an employee (0.005) Household head an unpaid family worker (0.006) Household head an unpaid family worker		
Highest education of anyone in HH: high school (0.007) Highest education of anyone in HH: tertiary (0.009) Household has 1 child in tertiary educ. (0.007) Household has 2 children in tertiary educ. (0.020) Household has 3 children in tertiary educ. (0.020) Household has 3 children in tertiary educ. (0.043) Household head works in agricultural sector (0.004) Household head works in industry sector (0.004) Household head is self-employed (0.005) Household head is self-employed w/ unpaid employees (0.005) Household head is self-employed w/ paid employees (0.008) Household head is an employee (0.005) Household head an unpaid family worker (0.006) Household head an unpaid family worker	Highest education of anyone in HH: junior high	0.036***
(0.007) Highest education of anyone in HH: tertiary (0.009) Household has 1 child in tertiary educ. (0.007) Household has 2 children in tertiary educ. (0.020) Household has 3 children in tertiary educ. (0.020) Household has 3 children in tertiary educ. (0.043) Household head works in agricultural sector (0.004) Household head works in industry sector (0.004) Household head is self-employed (0.004) Household head is self-employed w/ unpaid employees (0.005) Household head is self-employed w/ paid employees (0.008) Household head is an employee (0.005) Household head an unpaid family worker (0.006)		
Highest education of anyone in HH: tertiary (0.009) Household has 1 child in tertiary educ. (0.007) Household has 2 children in tertiary educ. (0.020) Household has 3 children in tertiary educ. (0.043) Household head works in agricultural sector (0.004) Household head works in industry sector (0.004) Household head is self-employed (0.004) Household head is self-employed w/ unpaid employees (0.005) Household head is self-employed w/ paid employees (0.008) Household head is an employee (0.005) Household head an unpaid family worker (0.006)	Highest education of anyone in HH: high school	
(0.009) Household has 1 child in tertiary educ.	Highest education of anyone in HH: tertiary	` '
Household has 2 children in tertiary educ. (0.0020) Household has 3 children in tertiary educ. (0.020) Household head works in agricultural sector (0.0043) Household head works in industry sector Household head is self-employed (0.004) Household head is self-employed (0.005) Household head is self-employed w/ unpaid employees (0.005) Household head is self-employed w/ paid employees (0.008) Household head is an employee (0.005) Household head is an employee (0.005) Household head is an employee (0.005) Household head an unpaid family worker (0.006)	anguest camenton of any one in first tertain	
Household has 2 children in tertiary educ. (0.020) Household has 3 children in tertiary educ. (0.043) Household head works in agricultural sector (0.004) Household head works in industry sector (0.004) Household head is self-employed (0.005) Household head is self-employed w/ unpaid employees (0.005) Household head is self-employed w/ paid employees (0.008) Household head is an employee (0.005) Household head an unpaid family worker (0.006)	Household has 1 child in tertiary educ.	0.124***
Household has 3 children in tertiary educ. (0.020) Household has 3 children in tertiary educ. (0.043) Household head works in agricultural sector (0.004) Household head works in industry sector (0.004) Household head is self-employed (0.005) Household head is self-employed w/ unpaid employees (0.005) Household head is self-employed w/ paid employees (0.008) Household head is an employee (0.005) Household head is an employee (0.005) Household head an unpaid family worker (0.006)		
Household has 3 children in tertiary educ. (0.043) Household head works in agricultural sector (0.004) Household head works in industry sector (0.004) Household head is self-employed (0.004) Household head is self-employed (0.005) Household head is self-employed w/ unpaid employees (0.005) Household head is self-employed w/ paid employees (0.008) Household head is an employee (0.005) Household head is an employee (0.005) Household head an unpaid family worker (0.006)	Household has 2 children in tertiary educ.	
Household head works in agricultural sector	Household has 3 children in tertiary educ.	` '
Household head works in industry sector	riousenoid has 5 children in tertiary educ.	
Household head works in industry sector	Household head works in agricultural sector	
Household head is self-employed $\begin{array}{c} (0.004) \\ 0.062^{***} \\ (0.005) \\ \text{Household head is self-employed w/ unpaid employees} \\ 0.033^{***} \\ (0.005) \\ \text{Household head is self-employed w/ paid employees} \\ 0.281^{***} \\ (0.008) \\ \text{Household head is an employee} \\ 0.073^{***} \\ (0.005) \\ \text{Household head an unpaid family worker} \\ -0.006 \\ (0.014) \\ \end{array}$		
Household head is self-employed 0.062*** (0.005) Household head is self-employed w/ unpaid employees 0.033*** (0.005) Household head is self-employed w/ paid employees 0.281*** (0.008) Household head is an employee 0.073*** (0.005) Household head an unpaid family worker -0.006 (0.014)	Household head works in industry sector	
Household head is self-employed w/ unpaid employees (0.005) Household head is self-employed w/ paid employees (0.005) Household head is an employee (0.008) Household head is an employee (0.005) Household head an unpaid family worker (0.006) (0.014)	Household head is self-employed	
Household head is self-employed w/ paid employees (0.005) 0.281*** (0.008) Household head is an employee 0.073*** (0.005) Household head an unpaid family worker -0.006 (0.014)	Troubenois ness is sen employee	
Household head is self-employed w/ paid employees 0.281*** (0.008) Household head is an employee 0.073*** (0.005) Household head an unpaid family worker -0.006 (0.014)	Household head is self-employed w/ unpaid employees	
Household head is an employee 0.073*** (0.008) (0.008) (0.005) Household head an unpaid family worker -0.006 (0.014)		
Household head is an employee 0.073*** (0.005) Household head an unpaid family worker -0.006 (0.014)	Household head is self-employed w/ paid employees	
(0.005) Household head an unpaid family worker -0.006 (0.014)	Household head is an employee	
Household head an unpaid family worker -0.006 (0.014)		
	Household head an unpaid family worker	-0.006
Roof type: concrete or roof tile -0.039***	D 6	
	Koot type: concrete or roof tile	-0.039***

	(0.006)
Roof type: shingle (sirap)	(0.006) 0.078***
	(0.006)
Roof type: zinc	0.082*** (0.008)
Roof type: asbestos	0.168***
•1	(0.011)
Wall type: cement	0.124***
Wall type: wood	(0.005) 0.093***
V1	(0.005)
Household has non-soil floor	0.097***
House is owned	(0.005) 0.027***
	(0.008)
House is rented	0.028*** (0.009)
House is rented/occupied for free	0.024**
	(0.012)
House is official residence	0.013
Drinking water source: mineral/bottle	(0.009) 0.237***
2. many many sources in mineral source	(0.007)
Drinking water source: tap/plubming	0.059***
Deinking water course deill/numm	(0.007) 0.040***
Drinking water source: drill/pump	$(0.040^{-3.3})$
Drinking water source: protected well	-0.015***
7.11	(0.004)
Drinking water source: unprotected well	0.003 (0.005)
Household pays for drinking water	0.015***
W 1.111 - 1	(0.006)
Household has private toilet	0.065*** (0.004)
Household uses shared/public toilet	0.027***
Harrach ald has continued.	(0.005)
Household has septic tank	0.041*** (0.004)
Electricity from PLN with meter	0.027***
The state of the DIAN state of	(0.006)
Electricity from PLN without meter	-0.043*** (0.006)
Non-PLN electricity	0.148***
T	(0.007)
Household has refrigerator	0.207*** (0.004)
Household has 12kg+ gas tube	0.133***
T 1111	(0.004)
Household has a motorcycle	0.173*** (0.003)
Household has a bicycle	-0.002
	(0.003)
Household in urban area	0.035*** (0.004)
Village has asphalt road	-0.020***
Village has assign high a least	(0.004)
Village has senior high school	0.010*** (0.003)
Village has junior high school	0.001
	(0.003)
Village has elementary school	-0.041***

	(0.007)
Village has puskesmas health facility	0.016***
	(0.004)
Village has polindes health facility	-0.029***
	(0.003)
Village has doctor	0.027***
	(0.004)
Village has bidan/midwife	-0.029***
	(0.003)
Village has post office	0.053***
	(0.005)
Village has credit facility	-0.011***
	(0.003)
Dist. to nearest city center: 2nd quartile	-0.020***
	(0.004)
Dist. to nearest city center: 3rd quartile	-0.001
	(0.004)
Dist. to nearest city center: 4th quartile	0.080***
	(0.004)
Observations	115231
R^2	0.535
Control Mean	13.063

Note: This table presents the training regression used to predict household income (for Indonesia) in Figures 3-7. Omitted categories are the following dummies: head of household aged 51+; household size greater than 4; head of household has no education; head of household is working; head of household works in service sector; head of household is freelance/casual laborer; house is owned by family/relatives; roof type: thatch or other; wall type: bamboo or other; drinking water source: river, rain, or other; lighting: candles, gas, or other; household has no toilet; distance to nearest city center: 1st quartile. Robust standard errors in parentheses.

^{*} p < 0.1 ** p < 0.05 *** p < 0.01.

	(1) Log per-capita consumption
1-2 household members per room	-0.242***
1 2 nousehold memoers per room	(0.008)
2-4 household members per room	-0.350***
. He about of memoris per room	(0.010)
4-6 household members per room	-0.429***
-	(0.015)
6+ household members per room	-0.505***
	(0.023)
Household has electricity	0.071***
	(0.011)
Household has telephone	0.055***
1.651	(0.008)
1 of 5 luxury goods owned	0.160***
2 of 5 luxury goods owned	(0.009) 0.245***
2 of 3 taxary goods owned	(0.011)
3 of 5 luxury goods owned	0.330***
5 of 5 fastary goods owned	(0.013)
4 of 5 luxury goods owned	0.418***
, 2	(0.016)
5 of 5 luxury goods owned	0.562***
	(0.018)
Household uses wood fuel for cooking	0.064***
	(0.011)
Household uses coal fuel for cooking	0.252***
	(0.021)
Household uses kerosene fuel for cooking	0.259***
II 1 . 1 1	(0.046)
Household uses gas fuel for cooking	0.312***
Household uses electricity for cooking	(0.013) 0.648***
Trousehold uses electricity for cooking	(0.040)
Household does not cook	0.472***
	(0.028)
Water source: river	-0.086***
	(0.018)
Water source: well	-0.041*
	(0.022)
Water source: water truck	0.100***
Water source: pylon	(0.027)
	-0.029
Water source: public network outside HH	(0.025)
	0.059**
Water source: public network inside HH	(0.029) -0.027
Water source: public network inside HH	(0.016)
Drainage source: none	-0.149***
Diamage source, none	(0.039)
Drainage source: river	-0.111***
	(0.042)
Drainage source: cesspool	-0.108***
-	(0.038)
Drainage source: septic tank	-0.128***
Drainage source: public network outside HH	(0.038)
	-0.079*
	(0.046)
Drainage source: public network inside HH	-0.068*

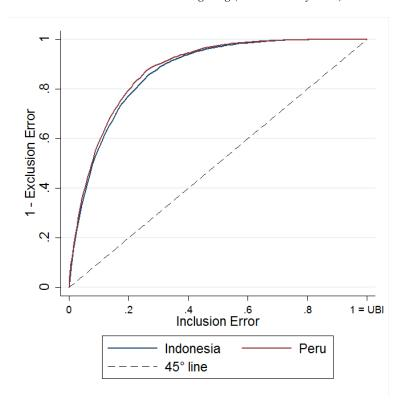
Wall type: wood or mat	(0.038) 0.075***
71	(0.017)
Wall type: stone or mud	-0.136***
WY II	(0.033)
Wall type: quincha	0.020 (0.023)
Wall type: <i>tapia</i> (rammed earth)	-0.176***
wan type. tapta (tammed carai)	(0.018)
Wall type: adobe	-0.123***
	(0.016)
Wall type: stone with lime or cement	-0.053
Wall type: brick or cement block	(0.045) -0.030*
wan type. Offer of centent block	(0.017)
Roof type: straw	-0.141***
•	(0.030)
Roof type: mat	0.023
Des Commission and Co	(0.037)
Roof type: iron or cane	-0.001 (0.027)
Roof type: tile	-0.072**
VI VI	(0.028)
Roof type: wood	0.003
D 0	(0.035)
Roof type: concrete	-0.033
Floor type: earth	(0.028) -0.073**
Trool type, cardi	(0.033)
Floor type: cement	0.061*
	(0.034)
Floor type: wood	0.047
Floor type: tile	(0.034) 0.195***
	(0.036)
Floor type: sheet metal	0.222*** (0.038)
Floor type: parquet	0.334***
Tiool type, parquet	(0.040)
Highest education of HH head: pre-school	0.015
Highest advection of IIII heads primary	(0.277) 0.079***
Highest education of HH head: primary	(0.014)
Highest education of HH head: secondary	0.158***
•	(0.015)
Highest education of HH head: tertiary (non-univ.)	0.239***
Highest education of HH head: tertiary (univ.)	(0.017) 0.321***
ringlest education of fift head, tertiary (univ.)	(0.019)
Highest education of HH head: post-graduate	0.384***
Highest advertise of annual in HHI man	(0.040) -0.399***
Highest education of anyone in HH: none	(0.038)
Highest education of anyone in HH: primary	-0.240***
	(0.028)
Highest education of anyone in HH: secondary	-0.153***
Highest education of anyone in HH: tertiary (non-univ.)	(0.027) -0.105***
2	(0.027)
Highest education of anyone in HH: tertiary (univ.)	-0.081***
11111	(0.026)
1 HH member affiliated w/ health insurance	0.052***

	(0.011)
2 HH members affiliated w/ health insurance	-0.061***
	(0.011)
3 HH members affiliated w/ health insurance	-0.115***
	(0.010)
4+ HH members affiliated w/ health insurance	-0.234***
	(0.010)
Observations	22674
R^2	0.656
Control Mean	5.854

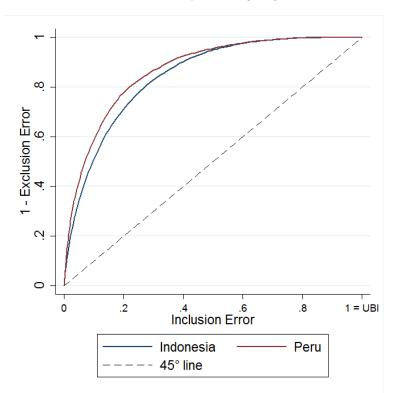
Note: This table presents the training regression used to predict household income (for Peru) in Figures 3-7. Omitted categories are the following dummies: less than 1 household member per room; 0 of 5 luxury goods owned; other type of fuel used for cooking; water source: other; drainage source: other; wall type: other; roof type: other; floor type: other; head of household has no education; 0 household members affiliated to health insurance. "Luxury goods" are a specified list of 5 items: Internet connection, cable connection, computer, refrigerator, and washing machine. Robust standard errors in parentheses.

^{*} p < 0.1 ** p < 0.05 *** p < 0.01.

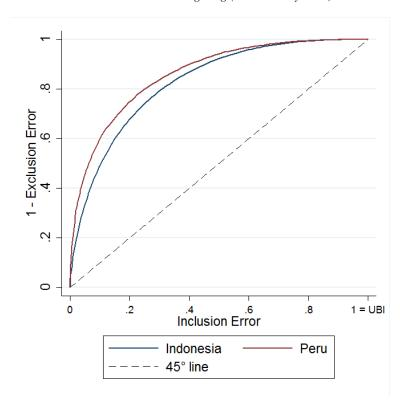
Panel A: Extreme-Poor Targeting (0.75x Poverty Line)



Panel B: Poverty-Line Targeting



Panel C: Near-Poor Targeting (1.5x Poverty Line)



Note: The above figures represent alternate versions of Figure 4, Panel A, for varying levels of poverty targeting. Panels A, B, and C present ROC curves corresponding to 0.75x, 1.0x, and 1.5x the government poverty line, respectively, for both Indonesia and Peru.